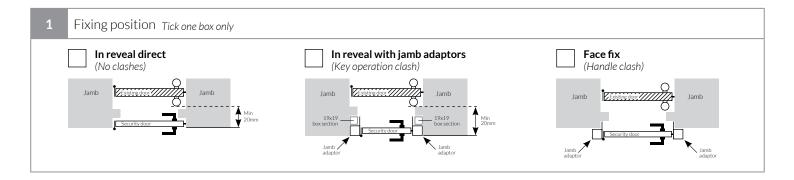
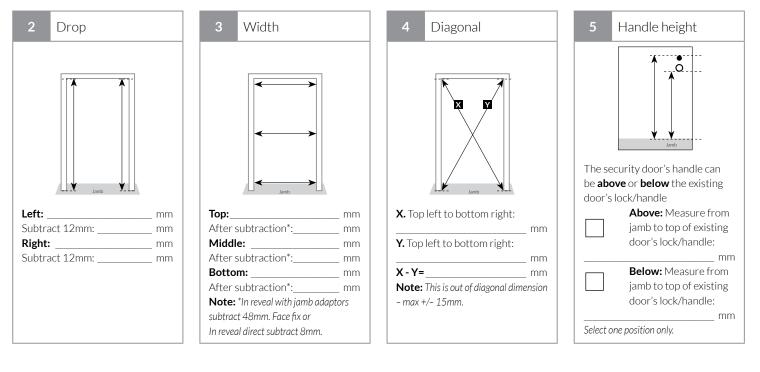
## How to measure guide

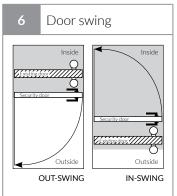


## Single leaf hinge doors

To ensure the Prowler Proof security doors you are ordering fit and perform perfectly, please follow the steps below. All doors should be ordered as make size. Please note all references should be taken from outside view looking in.

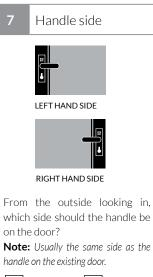






The security door will swing in the opposite direction to the existing door. Please choose either an out-swing or an in-swing security door.

Out-swing		In-swing
-----------	--	----------



Right

Left

Customer details	
Customer name	
Contact number	
Address	

Designed and manufactured by Gershwin Pty Ltd ABN 22 064 102 816 122 Buchanan Road, PO Box 237, Banyo QLD 4014 **P** 07 3363 0666 | **E** info@prowlerproof.com.au **prowlerproof.com.au**